Financial Report to the Board — 1/8/2025 City Club of Portland

Attached are the Operating Results for December YTD and the month-end Balance Sheet.

Of note:

Most revenue is on track, with corporate sponsorships low by \$2.5K.

The largest expenses YTD are personnel (Kayla)—close to budget, and programming support (events) and overhead both slightly under budget.

The bottom line is about \$2K better than budget.

The Finance Committee notes that the in-kind value of contributed services of its members helping to run the office (a role that would be played by a part-time "Office Manager"—supporting Board, Membership, Development, Finance, and Event functions)—is likely at least \$30K per year. That may well be our next hire, as we can afford to expand.

As of today, our cash balance is about \$0K; we're not drawn on the credit line; however we may do so soon. Our cash position should improve with success in the Annual Fund in January and corporate sponsorships expected.

City Club Operating Budget

	2 Years Ago	Last Year	This year	This year		This Year
	Full Year	Full Year	YTD	YTD	\neg	Full Year
	2022-23	2023-24	2024-25	2024-25		2024-25
	ACTUAL	ACTUAL	ACTUAL	BUDGET	(+/-)	BUDGET
	Jun '22 - May '23	Jun '23 - May '24	Jun '24 - Dec '24	Jun '24 - Dec '24	Var.	Jun '24 - May '25
REVENUES						
Indiv. Contribs./Ann'l Fund	25,331	13,565	16,305	15,604	4%	30,000
Corporate Sponsorships	16,301		10,000	12,500	-20%	30,000
Foundation Grants	8,750			·		
Release of Restricted Funds	10,000					_
In-Kind Gifts	1,000					_
Membership—Indiv.	47,540	52,692	26,661	27,325	-2%	58,839
Program Revenue		1,173	1,442	2,000	-28%	12,000
Designated Funds	6,750	7,084	7,440	7,440		7,440
Endowment Draw	12,984	17,427	10,801	10,801		17,602
Miscellaneous Income	14					
	128,671	91,942	72,649	75,670	-4%	155,881
EXPENSES						
Personnel	31,581	33,538	41,625	41,828	0%	72,016
Professional Services	165,398	1,900	1,650	1,750	6%	2,000
Rent	8,868	8,835	7,580	8,740	13%	9,636
Telephone & Tech	5,590	5,737	1,312	1,320	1%	5,732
Insurance	5,153	5,217	5,419	5,440	0%	5,440
Printing/Copying	596			150		400
Postage	307			150		400
Programming Support	13,540	2,035	16,492	18,546	11%	32,601
Luncheon Costs		1,600				10,000
Marketing, FR, & Sponsor	1,658	1,405	1,676	1,250	-34%	2,275
In-Kind Offsets	1,000					_
Bank Fees/Finance Charges	1,893	3,418	1,251	1,190	-5%	2,338
Supplies	502	278	195	1,095	82%	1,595
Other (10 accounts)	3,426	3,944	3,969	5,172	23%	8,094
	239,513	67,907	81,167	86,629	6%	152,526
NET — Surplus / (Deficit)	(110,842)	24,035	(8,518)	(10,960)		3,355

City Club Balance Sheets

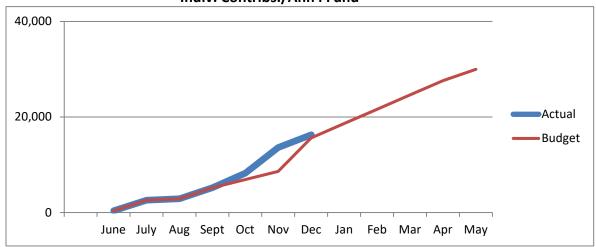
	2 Years Ago	Last Year	This Year
	2022-23 YEAR-END May 31, 2023	2023-24 YEAR-END May 31, 2024	2024-25 YTD Dec. 31, 2024
ASSETS			
Checking/Savings Accounts Receivable	21,005 -	9,221 -	(2,973)
Other Current Assets	3,145	424	-
Fixed Assets—Net	4,306	3,445	3,445
General Endowment—OCF	317,085	341,216	341,216
Research Endowment—OCF	807,931	902,167	902,167
Total Assets	1,153,472	1,256,473	1,243,855
LIABILITIES			
Accounts Payable & CC	185	1,645	545
Accrued P/R, Vacation, & Benefits	-	-	-
Deferred Revenue	-	10,000	7,000
Line of Credit	50,000	-	
Other Loans	-	-	-
Total Liabilities	50,185	11,645	7,545
EQUITY FUND BALANCES			
Unrestricted	(27,749)	(4,575)	(13,093)
Temporarily restricted—grants	6,020	6,020	6,020
Temporarily restricted—endowments	383,247	501,614	501,614
Permanently restricted—board	1,000	1,000	1,000
Permanently restricted—donors	740,769	740,769	740,769
Total Equity / Fund Balances	1,103,287	1,244,828	1,236,310
Total Liabilities and Equity	1,153,472	1,256,473	1,243,855

City Club

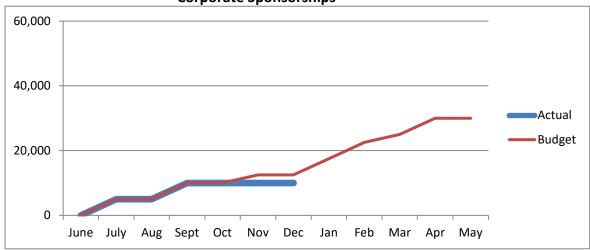
KEY REVENUE SOURCES

YEAR-TO-DATE ACTUAL vs. BUDGET

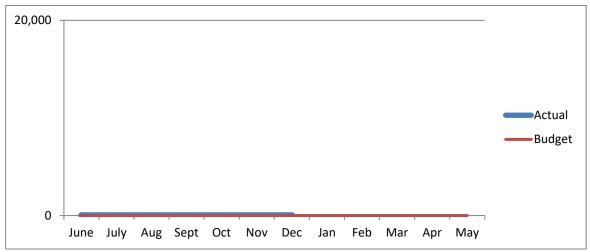
Indiv. Contribs./Ann'l Fund



Corporate Sponsorships



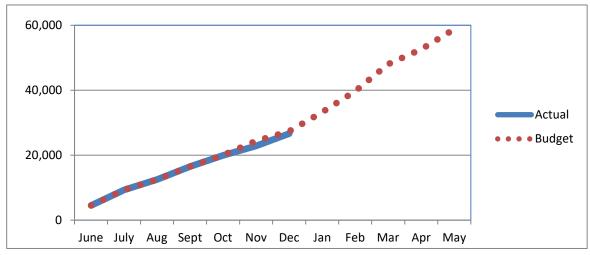
Foundation Grants

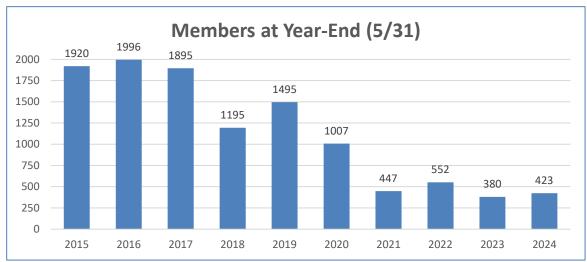


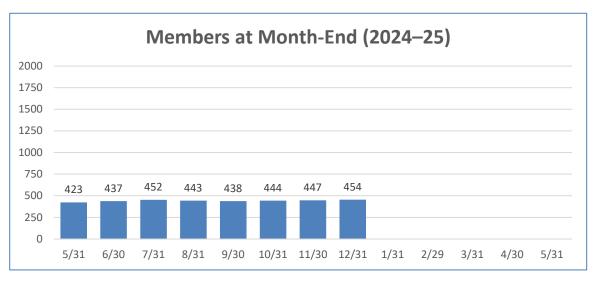
City Club

KEY REVENUE SOURCESYEAR-TO-DATE ACTUAL vs. BUDGET

Membership Dues & Surcharges





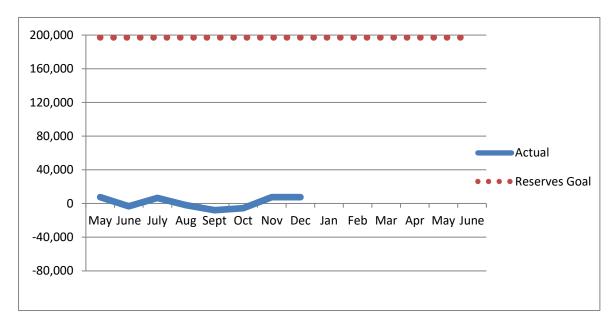


City Club

KEY BALANCE SHEET ITEMS

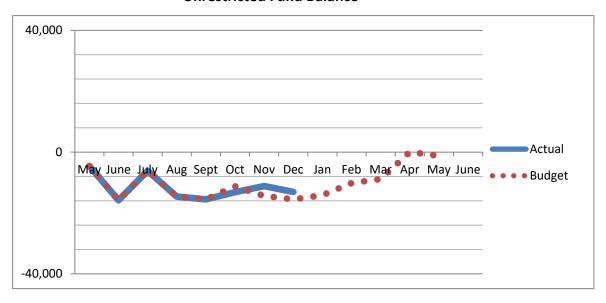
YEAR-TO-DATE ACTUAL vs. BUDGET

Net Cash (Cash less A/P & LOC)



This cash is "owned" by the unrestricted and restricted funds.

Unrestricted Fund Balance



The Unrestricted Fund Balance is a close approximation of cash available for operations.